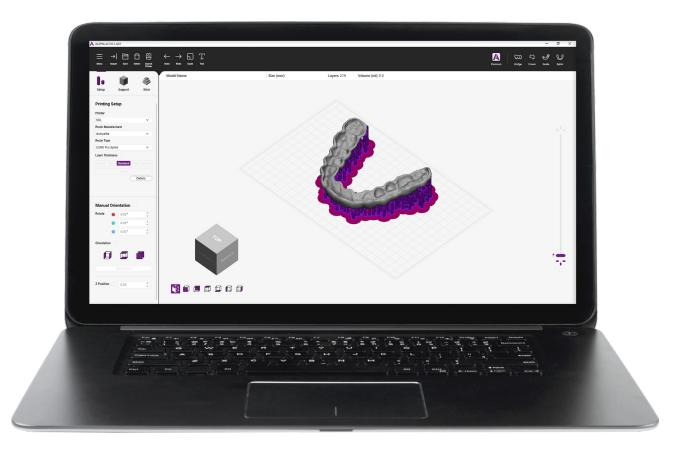


How to get started with

ALPHA A Premium



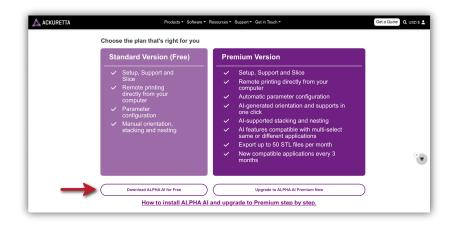




How to get started:


Step 1

Visit Ackuretta ALPHA AI page <u>https://ackuretta.com/pages/alpha-ai-slicing-software-for-dental-3d-printing</u>. Click on "Download ALPHA AI for Free" at the bottom of the page and fill out the form.



Step 2

Check your inbox for an email from Ackuretta with a link to download the ALPHA AI installer.



Step 3

Once you downloaded ALPHA AI, visit <u>https://ackuretta.com/products/ai-slicing-software-premium</u> and complete the purchase of your preferred plan, monthly or annual subscription.

	ANTIN MALINE MALINE		
Carl > Information > Psymoni Depress	checkout	ALPHA AI Premium Yearly subscription	\$220.00
Shop (29) I understand that one or more liters in my cars to agree to the <u>constitution prior</u> and a durationary one formanies, and duration liters or this agree on any or formanies, and duration liters or this agree on any or	o charge my payment method at the prices,	Gift card or discount code	Aquply
Contact information	8	Total	sso \$220.00
Contact information	Already have an account? Log in	Recurring subtotal	\$220.00 every year
The training of the training o			
Billing address			
CourtypRigion Talwan			
First name	Last name		
Company (optional)			
Address			
Apartment, suite, etc. (optional)			
oly	Postal code		
Phone	Θ		
ζ Return to cart	Continue to payment	\leftarrow	



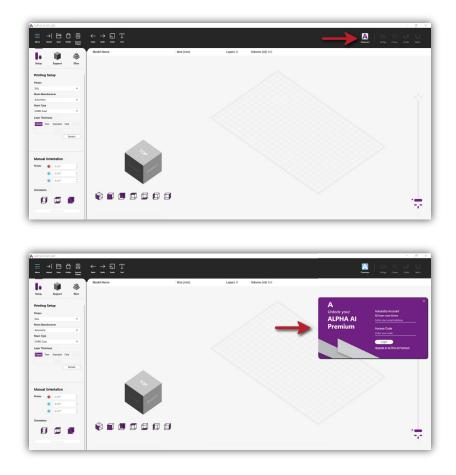
Step 4

After your purchase is completed, check your inbox for an email from Ackuretta with your unique Access Code.



Step 6

Open ALPHA AI software. Click on the "Premium" icon in the top right of the screen and enter your email address and unique Access Code.



Step 6

Enjoy all the Ackuretta ALPHA AI Premium features during the length of your subscription.